

COMMERCIAL COLLECTION





BETTER SLEEP 120 YEARS IN THE MAKING

At A.H. Beard, we believe that good beds make great business. Today's travellers want a sanctuary away from home where they can enjoy an incredible night's sleep. And with the rise of online recommendations, it only takes a few clicks to find out which hotels care as much about sleep as they do.

Sleep is our passion

As leading experts in the commercial bedding industry, we know that the perfect sleep retreat starts with a superb bed – but it doesn't end there. That's why we offer a complete sleep system, with a variety of base options, roll-away and metal frame beds, trundles, pillows and mattress toppers.

Tailored for you

We work with all types of properties - from small motels to many of Australia's premier resorts - to find the bedding solution that best meets their needs and budget. If you can't find what you're looking for within our range, talk to our team about a bespoke bedding solution for your property.

All our beds combine quality craftsmanship with the latest technology to deliver unparalleled comfort and support, and are rigorously tested to withstand the pressures of a commercial environment.

Try it for yourself

Unsure if A.H. Beard beds are right for your accommodation?
Our consultation team would be happy to advise on product specifications and features, and let you experience an A.H. Beard bed for yourself through our sampling program.

Join our satisfied customers

We proudly supply Australia's best-known hotels and luxury resorts, as well as small establishments, student and employee accommodation, including:

Art Series Avenue Hotel

Rydges Jackalope
QT Jonah's

Saffire Event Hospitality

One & Only Wolgan Valley ALH Nightcap Hotels

Elements of Byron Australian Department

Mayfair of Defence

The Old Clare Mining accommodation

Deco Hotel University housing





THE A.H. BEARD DIFFERENCE

We're a proud family-owned Australian company with over 120 years of helping people get a better night's sleep. Five generations of the Beard family have been committed to providing superior quality, comfort, innovation and service, to ensure we remain leaders in our field.

All A.H. Beard mattresses are made in our seven factories across Australia and Zealand by a team of over 400 dedicated and highly skilled people. As a valued A.H. Beard Commercial customer, you will receive guaranteed before and after-sales support from a specialist team, wherever you are located.





Support recommended by the experts

King Koil Commercial by A.H. Beard mattress feature our innovative Reflex support technology. Reflex responds to each sleeper's unique size and shape to deliver the level of support their body needs. Primary coils provide all over support and pressure relief, while additional Active coils respond to provide extra support where it is needed most.

Each spring is encased within its own fabric pocket so that it responds independently to body movements and minimises motion transfer. That means each sleeper is far less likely to be woken up by a restless partner and can enjoy a deeper, more restful sleep.

King Koil mattresses featuring Reflex technology are the only ones recommended by the experts at the International Chiropractors Association.



A healthier choice

A healthy sleep environment is crucial for a restful sleep. A.H. Beard mattresses are the only ones approved by the National Asthma Council of Australia and Respiratory Foundation of New Zealand to carry the Sensitive Choice blue butterfly symbol. That's because they provide long-term protection against dust mites and their allergens, mould and bacteria, so your guests can breathe and rest easy.





BETTER FOR THE ENVIRONMENT

Environmentally friendly EvoFoam

A.H. Beard chooses to use EvoFoam in our mattresses, which provides greater levels of comfort and consistency, while being kind to the environment.

EvoFoam is made using the world's most advanced foam-making process, Variable Pressure Foaming (VPF) Technology. Unlike traditional foam manufacturing, VPF technology does not use potentially harmful chemical additives as blowing agents to create the foam's open cell structure. EvoFoam is made in a totally enclosed chamber, preventing the escape of emissions into the environment. The result is a healthier foam with virtually zero emissions – no CFCs or CO₂- that offers superior comfort and resilience to other Australian-made conventional foams.



Soft Landing Mattress Recycling

At A.H. Beard, we are committed to reducing our environmental footprint and safeguarding our planet's future. We are a proud founding partner of Soft Landing, a national not-for-profit scheme that diverts end-of-life mattresses from landfill and recovers components through recycling. Through the program, steel springs can be recycled into roof sheeting, mattress foam into carpet underlay and fabrics into acoustic panelling and more.

As a not-for-profit social enterprise, the Soft Landing Scheme provides employment opportunities for people who have experienced barriers to employment.

Speak to your A.H. Beard representative about recycling your old beds.







PLATINUM ULTRA

Designed to deliver the most restful sleep imaginable, the Platinum Ultra range combines sumptuous, breathable materials with our patented Reflex Platinum support system to provide unparalleled comfort and minimal partner disturbance.



Reflex Platinum Support System responds to each person's unique size and shape to deliver the level of support their body needs. Primary coils offer all-over support and pressure relief, while additional active coils provide extra support where required. Each spring is individually enclosed in a perforated casing to increase breathability for a healthier sleep environment.



Premium woven fabric with Tencel® wicks away moisture for a cool and comfortable sleeping environment. Tencel® is a natural fibre derived from eucalyptus trees that minimises the growth of bacteria.



AeroQuilt provides breathable, pressure-relieving comfort that is more resistant to body impressions.



Generous layers of **Comfort Foam** made from environmentally friendly **EvoFoam** deliver pressure-relieving comfort to minimise tossing and turning.



Body-conforming **Gel** evenly distributes weight across the sleep surface and conforms to the body to deliver pressure-relieving comfort. Its unique structure increases breathability and airflow (Coonawarra only).



Talalay latex provides breathable, pressure-relieving comfort and reduces partner disturbance. It is naturally hypoallergenic and antimicrobial (Hunter only).



Mini Comfort Coils conform to the body to provide additional comfort and pressure-relief (Tamar only).



Encased in a **Performa Edge Support** – a high-density foam edge that provides a larger sleeping surface and a stronger mattress edge.













HUNTER • TAMAR • COONAWARRA



Please refer to the table on page 24 for features by model



PLATINUM

Advanced support technology and premium comfort materials combine to create a five-star sleep experience your guests will keep coming back for.



Reflex Advance Support System responds to each sleeper's size and shape. The Primary Coils gently conform to the body, while additional Active Coils provide extra support where it's needed most.



Premium stretch knit fabric with Adaptive® temperature regulating technology responds to body temperature to help keep guests cool and dry while they sleep.



AeroQuilt advanced comfort technology provides breathable, pressure-relieving comfort that is more resistant to body impressions.



Generous layers of **Comfort Foam** made from environmentally friendly **EvoFoam** deliver pressure-relieving comfort to minimise tossing and turning.



Talalay latex provides breathable, pressure-relieving comfort and reduces partner disturbance. It is naturally hypoallergenic and antimicrobial.



Mini Comfort Coils conform to the body to provide additional comfort and pressure-relief.



Encased in a **Performa Edge Support** – a high-density foam edge that provides a larger sleeping surface and a stronger mattress edge.















EXECUTIVE

Created with the seasoned traveller in mind, the Executive range offers supremely comfortable and supportive beds that will have your guests waking up feeling refreshed, re-energised and ready to take on the day.



Conforma Coil three-zone support system features firmer coils in the middle third of the mattress to provide additional support in the lumbar region. Pocket coils conform to the sleeper's body shape to provide enhanced support and pressure relief, and minimise partner disturbance.



AeroQuilt advanced comfort technology provides breathable, pressure-relieving comfort that is more resistant to body signatures.



Generous layers of **Comfort Foam** made from environmentally friendly **EvoFoam** deliver pressure-relieving comfort to minimise tossing and turning.



Ultraloft cushioning comfort layer provides exceptional comfort and resilience.



Talalay latex provides breathable, pressure-relieving comfort and reduces partner disturbance. It is naturally hypoallergenic and antimicrobial.



Premium Fire-Retardant Stretch Knit fabric meets AS1530.3.



Encased in a **Performa Edge Support** – a high-density foam edge that provides a larger sleeping surface and a stronger mattress edge.













VOYAGER

Innovative bedding designs that provide guests with comfort and support, while offering superior performance and durability.



Conforma Coil support system features individually wrapped pocket coils that conform to the sleeper's body shape to provide enhanced support and pressure relief, and minimise partner disturbance.



Ultraloft cushioning comfort layer provides exceptional comfort and resilience.



Generous layers of **Comfort Foam** made from environmentally friendly **EvoFoam** deliver pressure-relieving comfort to minimise tossing and turning.



Fire-Retardant Stretch Knit fabric meets AS1530.3.



Profile Edge Support consisting of firmer springs around the perimeter of the mattress to maximise the sleep surface and create a stronger edge.













TRAVELLER

Great-value bedding that provides all the comfort, support, and durability you'd expect from Australia's leading mattress brand.



Contour Coil 3 Zone support system features firmer coils in the middle third of the mattress to provide additional support in the lumbar region.



Ultraloft cushioning comfort layer provides exceptional comfort and resilience.



Durable **Comfort Foam** layers made from environmentally friendly **EvoFoam** deliver body-conforming comfort and pressure relief to minimise tossing and turning.



Fire-Retardant Stretch Knit fabric meets AS1530.3.



Profile Edge Support consisting of firmer springs around the perimeter of the mattress to maximise the sleep surface and create a stronger edge.











ADJUSTABLE BASE

Creating a sanctuary for your guests is about more than just a great quality mattress. Why not create a personalised space where guests can rest, relax and recharge exactly the way they like? With an adjustable base, guests can find their ideal sleep position, relax in comfort, or enjoy a soothing massage.



Get comfortable

Whether guests are working, reading or watching TV in bed, an adjustable bed allows them to enjoy their favourite activities in comfort.



Relax and take the pressure off

Raising both the back and legs in the Zero-G position ensures the neck, shoulders, and spine are in alignment. This neutral position helps to alleviate pressure in the lower back and spine. The perfect way for guests to unwind at the end of a long day.



Help alleviate snoring

Lifting the head slightly helps open up the airways, which can help reduce snoring and ease symptoms of acid reflux.



Rest and recover

Soothe those aches and pains. Elevating the legs can help to naturally reduce swelling while promoting blood circulation.









FEATURES



Massag

Relax and unwind with a soothing massage.



USB connectivity

Allows guests to connect phones and tablets directly to the base to charge.



Endless head + foot positions

Allows guests to find their perfect position for sleeping or relaxing.



Under bed lighting

Selected models feature under bed lighting to help guests navigate their way at night.



Height adjustable legs

Height adjustable legs let you select the height to suit your room's decor.

STYLISH + PRACTICAL BASE OPTIONS

DRAWER BASE

Boost storage without cluttering up the room with a smart and practical drawer base. Drawers hold up to 30kg and have a recessed, upholstered drawer front so they can be pulled out with ease. Drawer options are available for all bed sizes.

FLOATING DESIGNER BASE

Give the bed a chic, tailored finish with a floating designer base. The legs are tucked away almost out of sight, so the base appears to float in mid-air.

LOW PROFILE BASE

A low-profile base can be used under any mattress and makes a great choice for rooms with a low ceiling as it will maximise the sense of height and spaciousness.













TRUNDLE

Comfortably cater for extra guests with this single bed frame that has a hidden trundle in the base. The rollaway bed features heavy-duty wheels for easy manoeuvrability so that an extra sleeping space can be set up in seconds.

ROLLSAWAY

Add an extra bed in minutes with the Rollsaway. This compact and lightweight single bed features a stylish, upholstered finish atop a sturdy steel frame that has been tested to withstand up to 300kg.

It is quick to assemble and has high-quality, multi-directional castors and two Velcro straps to keep the mattress firmly in position so that the bed can be stored upright fully made up. Five-year guarantee.

Dimension: 680mmH x 940mmW x 1980mmL

FITTINGS

Complete your ultimate bed set-up with our quality glides and castors. We offer a variety of fittings and finishes to suit your needs and décor.

Please refer to page 19 for the full range of fabric options.

BED OPTIONS & BEDHEADS

SPLIT KING

Split King beds give you flexibility to cater to individual guests' needs. In just seconds, convert a king-size ensemble into two separate long single beds and configure the room to their requirements.

All models from the Platinum Ultra, Platinum, Executive and Voyager ranges are available in split king. Choose from:

- **Ezi-Join Zip closure**, which provides the closest feeling to a true king-size mattress and has no additional parts that can get lost.
- **Velcro Ezi-Join system** a practical solution that makes connecting and separating beds an easy, one-person task.

TOPPER

Enhance the comfort of a Split King bed with a sumptuous mattress topper, designed to fit all Split King beds in our Commercial collection.








STUDIO BEDHEAD

Add a touch of sophistication to each room with a bedhead to complement your chosen base. Our Studio Bedhead is a stylish, upholstered design that comes in a wide variety of on-trend fabrics. It is fitted with brackets to easily attach it to the bed base. Available in all sizes (1200mm and 1450mm)

STUDIO DELUXE BEDHEAD

For the ultimate in elegance add a Studio Deluxe Bedhead to any ensemble. It features chic button-tufted detailing and is available in a range of stylish upholstery fabrics. It attaches easily to our bed bases in a range of sizes (1200mm and 1450mm)

BASE & BEDHEAD FABRIC OPTIONS



	PLATINUM ULTRA			PLATINUM					EXECUTIVE					
	HUNTER	TAMAR	COONAWARRA	PLATINUM REACTOR	PLATINUM RESPONSE	PLATINUM EXPERIENCE	PLATINUM SUPREME	PLATINUM COMFORT	PLATINUM DUO	EXECUTIVE PENTHOUSE	EXECUTIVE SUPREME	EXECUTIVE PLUSH	EXECUTIVE	EXECUTIVE DUO
MATTRESS CONSTRUCTION														
Single Sided	•	•	•	•	•	•	•	•		•	•		•	
Double Sided									•			•		•
COMFORT LEVEL														
Plush	•		•	•										
Gentle		•				•	•		•		•			•
Medium					•					•		•	•	
Firm								•	•					•
FABRIC														
Premium damask with Tencel®	•	•	•											
Premium knit with Adaptive®				•	•	•	•	•	•					
Fire retardant premium knit										•	•	•	•	•
Fire retardant knit														
Fire retardant woven														
COMFORT														
Talalay latex	•					•				•				
Mini comfort coils		•			•									
Gel			•	•										
Gel infused memory foam														
AeroComfort AeroQuilt	•	•	•	•	•	•	•	•	•	•	•	•	•	•
Premium comfort foams	•	•	•	•	•	•	•	•	•	•	•	•	•	•
Quilting comfort foam	•	•	•	•	•	•	•	•	•	•	•	•	•	•
Wool Ultraloft fibre	•	•	•											
Ultraloft fibre														
SUPPORT														
Reflex Platinum	•	•	•											
Reflex Advance				•	•	•	•	•	•					
Conforma Coil 3 Zone										•	•	•	•	•
Conforma Coil														
Contour Coil 3 Zone														
EDGE SUPPORT														
Performa Edge	•	•	•	•	•	•	•	•	•	•	•	•	•	•
Profile Edge														
BASE & FITTINGS														
Premium timber platform base	•	•	•	•	•	•	•	•	•	•	•	•	•	•
Leg and caster 7.,5cm	•	•	•	•	•	•	•	•	•	•	•	•	•	•
DIMENSIONS (cm)														
Mattress height	36	34	33	30	32	32	33	28	26.5	32	32	27	24	32
Base height	25	25	25	25	25	25	25	25	25	25	25	25	25	25
Leg and caster height	7.5	7.5	7.5	7.5	7.5	7.5	7.5	7.5	7.5	7.5	7.5	7.5	7.5	7.5
Total ensemble height	68.5	66.5	65.5	62.5	64.5	64.5	65.5	60.5	59	64.5	64.5	59.5	56.5	64.5

VOYAGER TRAY	٧EL	LER
--------------	-----	-----

VOYAGER PILLOW TOP	VOYAGER SUPREME	VOYAGER PLUSH	VOYAGER	VOYAGER DUO	TRAVELLER SUPREME	TRAVELLER FLIP FREE	TRAVELLER PILLOW TOP	TRAVELLER CUSHION TOP	TRAVELLER DUO
•	•		•		•	•	•		
		•		•				•	•
	•								
•		•	•	•	•	•	•	•	•
•	•	•	•	•					
					•	•	•	•	•
•	•	•	•	•	•	•	•		•
•	•	•	•	٠	•	•	•	•	•
•	•	•	•	•	•	•	•	•	•
•	•	•	•	•					
					•	•	•	•	•
•	•	•	•	•	•	•	•	•	•
•	•	•	•		•	•	•	•	•
•	•	•	•	•	•	•	•	•	•
32 25	28 25	25	22 25	32 25	30 25	22 25	24	20 25	32
7.5	7.5	25 7.5	7.5	7.5	7.5	7.5	25 7.5	7.5	25 7.5
64.5	60.5	57.5	54.5	64.5	62.5	54.5	56.5	52.5	64.5



MATTRESS & BASE SIZES

AUSTRALIA & NEW ZEALAND

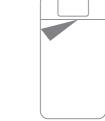


SINGLE

920 x 1880mm




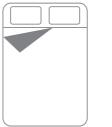












LONG SINGLE 920 x 2030mm

KING SINGLE 1070 x 2030mm

DOUBLE 1370 x 1880mm

LONG DOUBLE 1370 x 2030mm



QUEEN

1530 x 2030mm



NZ KING*

1680 x 2030mm





AUS KING/

NZ SUPER KING

1830 x 2030mm











AUS SPLIT KING/ AUS SUPER KING/ NZ CALIFORNIA KING NZ SUPER SPLIT KING

1840 x 2030mm

2030 x 2030mm





OVER 120 YEARS OF **BED MAKING EXPERTISE**

As a fifth-generatipon family-owned business, family has always been at the heart of the business.

Since Enoch William Beard began making straw-filled palliasses and tufted horsehair mattresses back in 1899, each generation has embraced the family trade and introduced new techniques and innovations to advance the company. And most importantly, they have passed on their passion for helping people get a better night's sleep to the next generation.

Today, fourth-generation brother Garry and Allyn lead a dedicated team charged with creating the best sleep experience available. Working alongside them are members of the fifth-generation, who bring enthusiasm, ideas and a commitment to lay the foundations of success for future generations.



^{*} NZ King size is only available in New Zealand.

A.H. Beard, Reflex, Contour Coil and EvoFoam are registered trademarks of A.H. Beard Pty Ltd. King Koil is a registered trademark of King Koil Licensing Company and used under license. Adaptive is a registered trademark of HeiQ Materials AG. Tencel is a registered trademark of Lenzig Aktiengesellschaft.



